Z SERIES THE NEW GENERATION OF ZVH MOVING OLUMN MACHINING CENTERS

The most powerful machine of its kind now Stronger, Faster and more Efficient for an even quicker ROI.







IBARMIA Z SERIES GEN6

Z SERIES_ MOVING COLUMN ARCHITECTURE

It has been almost 40 years since IBARMIA launched in it's first machining center with fixed table and moving column architecture. Nowadays many manufacturers highlight the advantages of this concept, but at IBARMIA we understood this from the very beginning, which has taken us to create the widest range of models, always aligned to the inspiring principle.

2008

IBARMIA adds turning

capacity to the 5 axis moving

column centers.



1986

ZVL 2000; the IBARMIA's

firts moving column

machining center.



2001

IBARMIA adds automatic

tilting heads to the moving

column centers.





2011

IBARMIA improves the

machine design.

The classic round window

is here to stay.

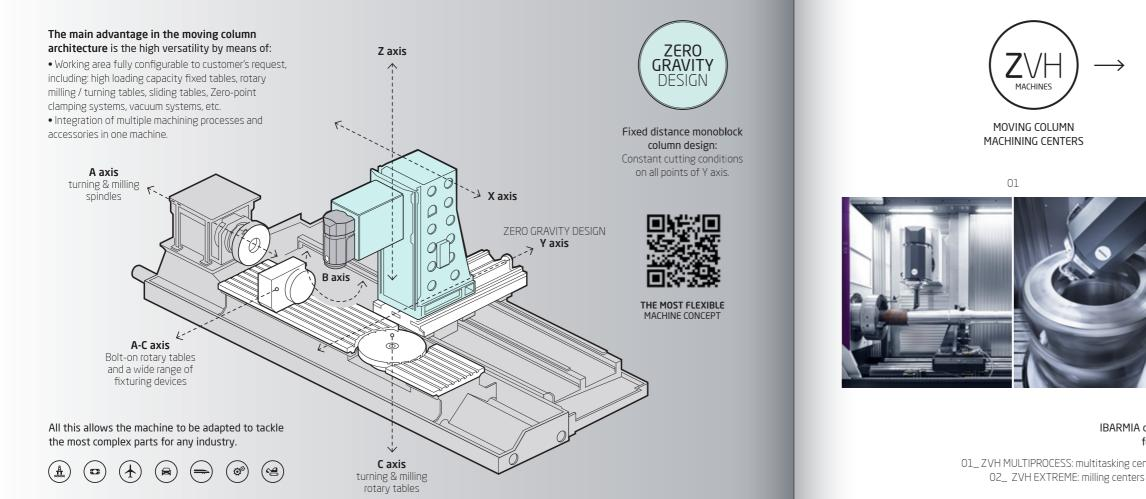
2019

IBARMIA launches the 2020 concept, improving the ergonomics, efficiency and appeal of the machine.



Since 2001 we turn the head but still look ahead. It was when we decided to add the B axis continuous tilting head to the valuable advantages of our fixed table and moving column machining centers. We apply the most advanced technology in the market: transmission by a torque motor installed on the rotating shaft and direct measuring on the axis.





02

ZVH HEADSTOCK B axis | +/-105° Continuous tilting head with torque motor.



MANUFACTURING TECHNOLOGY



TECHNOLOGY

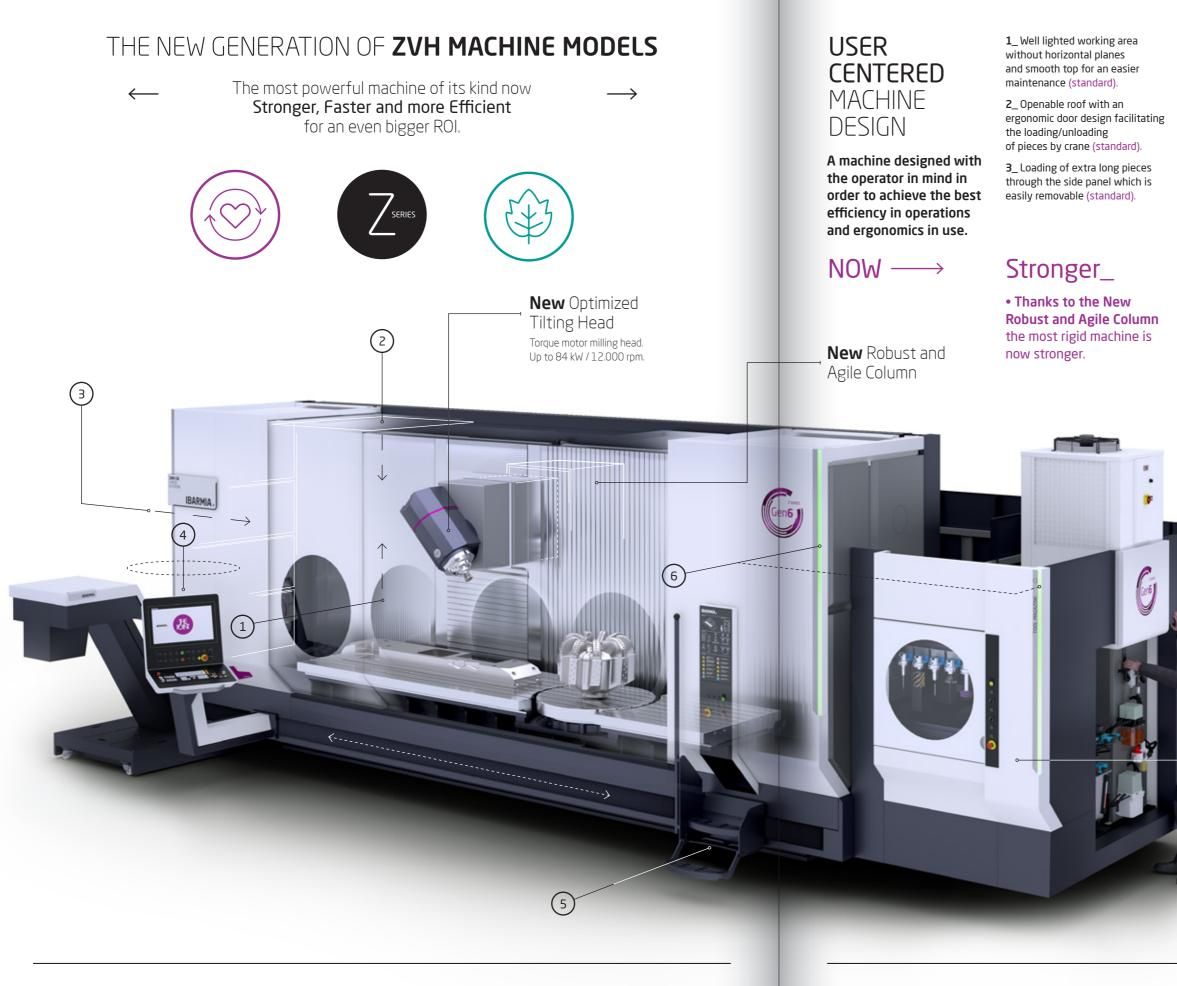
02



IBARMIA offers two performance levels for the ZVH MODELS:

01_ZVH MULTIPROCESS: multitasking centers with vertical and /or horizontal turning and milling capacity. 02_ ZVH EXTREME: milling centers with vertical and/or horizontal 5 axis machining capacity.

IBARMIA Z SERIES GEN6



4_Moving control panel along the entire longitudinal travel, with 360° rotation. Possibility to choose latest CNC controls of the most prestigious manufacturers; HEIDENHAIN, FANUC, SIEMENS (standard).

5_ Access stairway movable along the entire longitudinal travel, whith the coolant and air guns, for a safe and ergonomic operations (optional).

6_ LED light signals are very comfortable and effective while working. Can be integrated into the sides, indicating the state of operation and improving the user experience given by the white enclosure and a high warm interaction with the work

Faster_

• The New Robust and Agile Column: less mass in movement allows 30% quicker accelerations.

• The New World-Class **Tool Changer** allows 10% faster changes.



• Thanks to the New **Optimized Tilting Head** the machining area has been improved a 20%.

• The New World-Class Tool Changer allows loading / unloading tools while the machine is running.

• All the maintenance elements are now even more accessible.

• The New Machine Design offers a lower height of the working table (-50 mm) that makes more ergonomic part handling.

New World-Class Tool Changer

quality finishings for a environment (optional)

Subject to changes without prior notice. Informative content not binding.





OPTIMIZED TILTING HEAD

Thanks to an optimized head tilting system, we are now able to maximize the machining area allowing to make bigger parts in the same space. The machine requires less energy for the same movements.

+20% /-20%

Improvement of working volume. / Reduction in energy consumption.



ROBUST AND AGILE COLUMN

The column is now even stronger and more dynamic, with quicker accelerations that will dramatically reduce your cycle times. The reduction in the overall mass also offers significant energy savings.

+30% /-10% Quicker accelerations: +0,5 m/s². / Reduction in energy consumption.

IMPROVEMENT POINT_ 3

WORLD-CLASS TOOL CHANGER

A New Design that allows to easily load tools while the machine is running, faster tool changes and an easier access to the maintenance elements. Furthermore the machine depth is reduced by 4%.

+10% / -4%

Faster tool changes. / Reduction of the machine depth.



Machine efficiency: Faster and risk-free tool changes outside the working area.



. . .

Machine efficiency: Tool loading / unloading during machining time.



Machine ergonomy: All maintenance elements are now even more accessible.

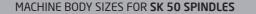






ZVH GEN6 SK 50 MODELS_ PERFORMANCE LEVELS


A whole workshop in a single machine Integrating vertical and/or horizontal turning capacity: C axis turning tables Up to 500 rpm / 83 kW / 4000 Nm / 6000 kg. A axis turning chucks Up to 3000 rpm / 78 kW / 1400 Nm / 1500 kg.





ZVH MULTIPROCESS Multitasking centers for turning and milling operations with grinding and advanced gear machining capacity.

High Dynamics Models_ Integrating new design positioning working tables: Up to 25 rpm in 5 axis machining operations.



ZVH EXTREME Milling centers with vertical and/or horizontal 5 axis machining capacity.



MULTI PROCESS TECHNOLOGY


MANUFACTURING

TECHNOLOGY

MOVING COLUMN MACHINING CENTERS

ZVH GEN6 SK 50 MODELS_ MAIN CONFIGURATION EXAMPLES





Non-stop machining option that includes a central division wall, independent locking of front doors and pendulum cycle work area management software.

Integrated C axis turning & milling rotary tables up to ø1500 mm swing for turning and/or 5 axis machining operations. Up to 500 rpm and 6000 kg.



Horizontal multitasking machining capacity by integrated lathe spindles in the machine for turning and/or 5 axis machining operations. Up to 1500 kg / 3000 rpm.



Automatic changer with integrated pick-up station for Long Boring Bars and extra large tools used for Internal diameter turning operations.



Customized working areas: sliding platforms on guideways replacing the fixed table, which can be quickly re-positioned for machining parts with different lengths.



Advanced gear machining functions (skiving-hobbing) valid for straight and helicoidal gears, depending on the machine model (MULTIPROCESS / EXTREME).





The moving column design can be adapted to integrate bigger diameter rotary tables up to ø2200 mm for heavier loads.



Bolt-on rotary tables to be used either with horizontal or vertical axis. Up to ø1500 mm swing for 5 axis machining operations.



Integration of different clampling systems on the fixed table, such as Zero-point systems, vacuum systems, etc.



Customized working areas: Trunnion fixtures replacing the fixed table and facilitating the chip evacuation.



Grinding capability with different cycles depending on the machine model (MULTIPROCESS / EXTREME).

Other standard items

- Totally encapsulated working area and safety windows.
- External coolant.
- Climatized electric cabinet with
- easy access.
- Programmable central
- lubrication system.
- 40 tools ATC magazine.

Optional items

- ATC magazines up to 134 tools.
- Coolant through spindle systems.
- Part and tool probes.
- Steam and mist aspiration systems.
- CNC touch screen up to 24".

	ZVH GEN6 MODELS TECHNICAL DATA	ZVH MULTIPROCESS		
		ZVH 60	ZVH 58	ZVH
	TRAVELS			
	-X axis travel (length)			
	-Y axis travel (cross)	1100 mm	1000 mm	800
	-Z axis travel (vertical) (*optional)	1100 mm (1300*)	110	0 mm
	-B axis head tilting range			
	-C axis rotary table maximum swing diameter	ø 1500 mm	ø 1400 mm	ø 120
	-Piece maximum height			
	-Distance spindle nose-table. Head in V position			
	-Distance spindle nose-table. Head in H position			
	WORKING AREA			
	-Fixed table dimensions		L220	00: X +400 r
	-Maximum table load capacity			
1	-Number of "T" slots	9	7	5
	-"T" slots size			
	-Distance between "T" slots			
	-Fixed table height			
	-C axis turning tables - A axis turning chucks	Va	rious models availab	le
ece	TILTING HEAD			
2	-Turning torque (S1/Peak value)			
	-Position clamping force			
lis.	MAIN SPINDLE			
1.4	-Tool holder	Standard	HSK A-100 - Option:	Capto C8
62.05	-Maximum speed	Standald.	option.	Standard:
A.	-Maximum power			Standard
	-Maximum torque (Nm)			Standa
	FEED			
				V. 15 000
	-Feed thrust X-Y-Z 100%			X: 15.021
	-Rapid feed for positioning X-Y-Z			
5	-Maximum working feed X-Y-Z -Rapid feed for positioning in B axis			
1	ACCURACY VDI / DGQ3441			
	-Positioning Tp X-Y-Z (1000 mm)			
	-Repeatability			
	-Measuring system on B axis			
	-Positioning accuracy B axis			
	-Positioning accuracy C axis			
	CAPACITIES			
	-Milling capacity in steel St 60			
	-Drilling capacity in steel St 60			
ED (min-1)	-Tapping capacity in steel St 60			
	TOOL MAGAZINE			
	-Number of tools		40.	Optional: 60
	-Maximum tool length			
	-Maximum tool weight			
	-Maximum tool diameter with full magazine			
	-Maximum tool diameter with free spaces			
12000 min ⁻¹	-Tool changing time			
	-Chip to chip time			
10.000 12.000	CNC CONTROL			



Z SERIES

SAMPLE APPLICATIONS





Crankshaft

Toothed shaft



Aeronautical component





MAIN SPINDLE*

Power and dynamics_

300/452 Nm (S1/S6)

*More spindles on request. See parameters of the optional spindle on next page

Up to 12.000 rpm.

74/84 kW (S1/S6).

Directional drilling tool

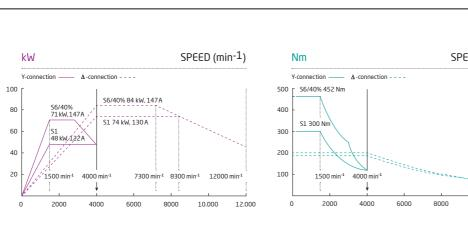
Aircraft structural part

Machinery component

Engine housing

Industrial mold

Impeller



ZVH EXTREME

ZVH 5	/H 60	ZVH 58	ZVH 55

2200 - 1	.2.000 mm		
800 mm	1100 mm	1000 mm	800 mm
.00 mm	1100 mm (1300*)		
+/-	105°		
ø 1200 mm	ø 1500 mm	ø 1400 mm	ø 1200 mm
01050 mm			
2501350 mm			

200: X +400 mm; ≥ L3000: X+600 mm & Y +50 mm			
2000) Kg/m²		
5	9	7	5
181	H7 mm		
12	5 mm		
102	25 mm		
able			

800 / 1259 Nm	
6000 Nm	

n: Capto C8	Standard: SK 50 - Option: BT 50 / HSK A-100
Standard: 12.000 rpm - Option: 7000 rpm	
Standard: 84 kW	- Option: 75 kW
Standard: 452 Nm	- Option: 700 Nm

X: 15.021 N / Y: 12.154 N / Z: 10.649 N	
45 m/min	
30 m/min	
50 rpm	

10 µm	
5 µm	
Rotary scale	
+/-5 s	
+/-4 s	

1100 cm³/min	
ø 70 mm	
M 45 mm	

Optional: 60, 134 and more available on request.
400 mm
20 kg
ø 125 mm
200 mm
10 s
12 s

YOUR MACHINE TOOL POINT

EST. 1953

IBARMIA is an advanced technology manufacturer of high added-value solutions adapted to customers' needs by highly customized machining centers.



Diego Umantsoro, 6 - Apdo 35 20720 Azkoitia (Gipuzkoa) Spain. T +34 943 857 000 ibarmia@ibarmia.com

Follow us on our social networks



www.ibarmia.com

Z SERIES MOVING COLUMN MACHINING CENTERS

SZG6-1 06/24 Subject to changes without previous warning. Informative content is not binding.